

UCPath Projects: June Release

Topic Based Zoom 05/31/23





Today's Topics

- Annual UCPath Upgrade
- Manage Job Tile
- Lived Name
- Preparing for the Changes
- Q&A



Annual UCPath Upgrade

What is the purpose?

- Deploy the latest
 PeopleSoft HCM software
 (PUM 44 & Tools 8.6) to
 UCPath system
- UCPath is currently on PUM
 37 and Tools 8.58

Who will this impact?

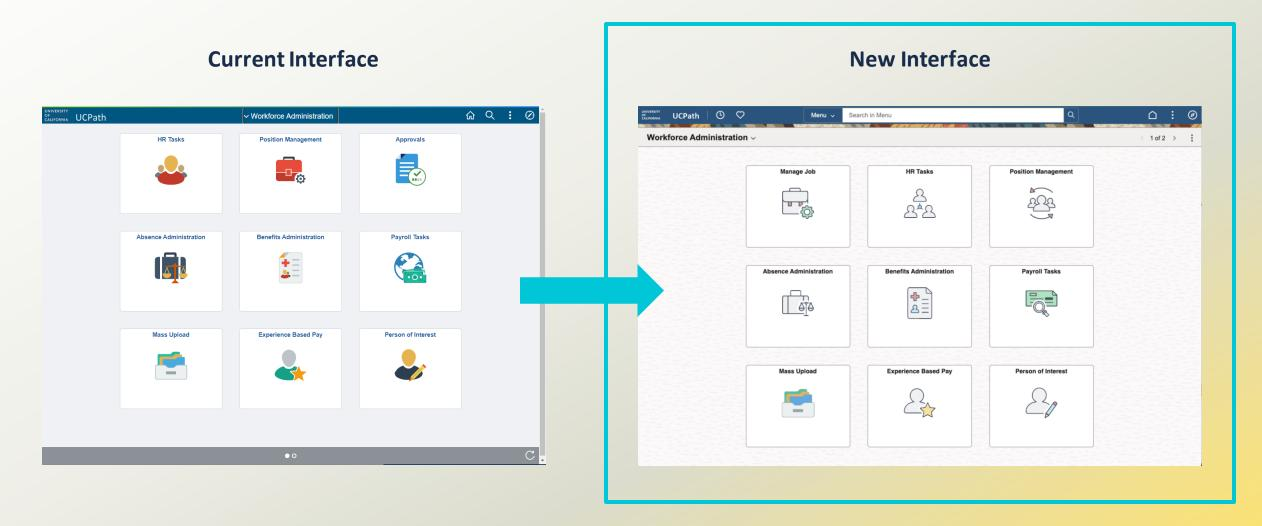
• All transactors

What's coming?

- New PeopleSoft interface color scheme
- New Quick Access Bar
- New search functionality
- NavBar breadcrumbs
- Label changes

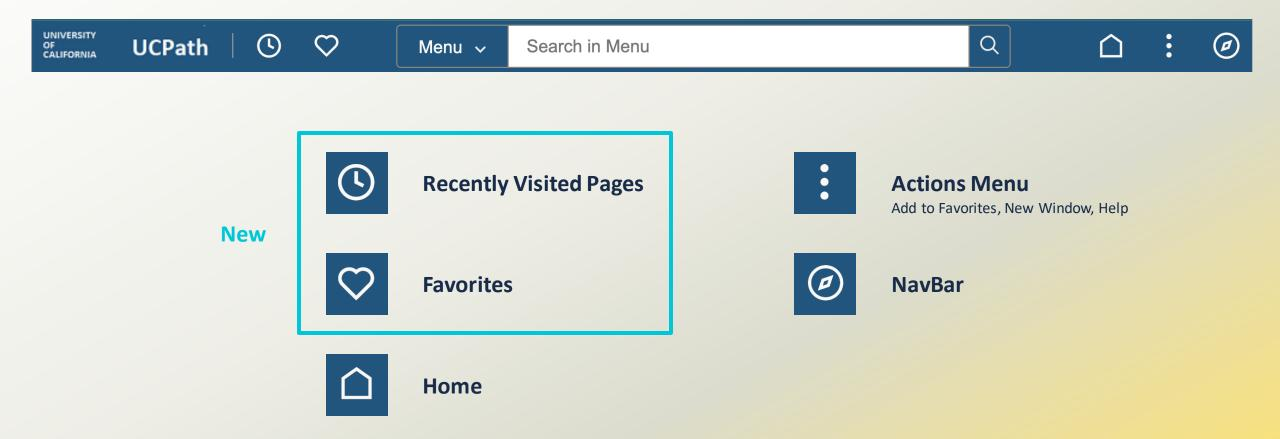


Annual UCPath Upgrade – Interface Changes





Annual UCPath Upgrade – Quick Access Bar






Annual UCPath Upgrade – Recently Visited & Favorites

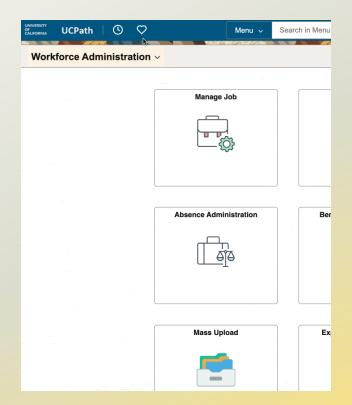


Clicking on the **Recently Visited** icon will show pages you have previously visited on the left side of your browser.





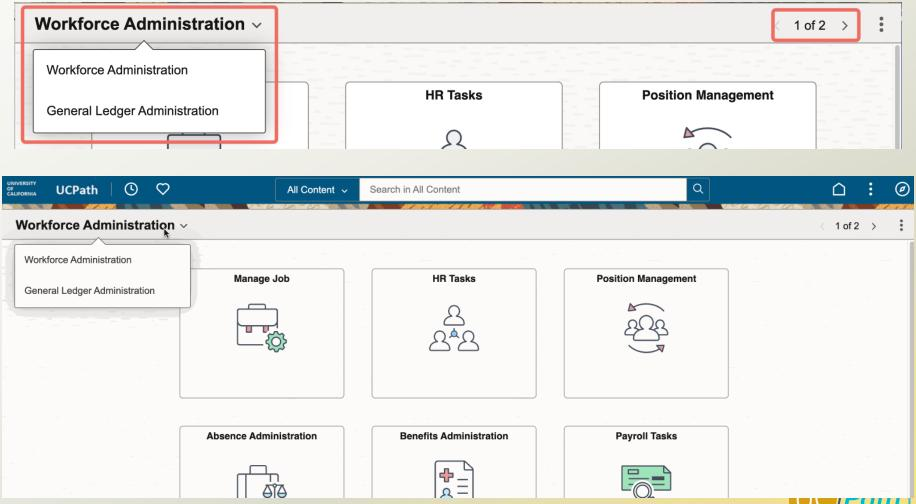
Clicking on the **Favorites** icon will show pages you have marked as a Favorite on the left side of your browser.





Annual UCPath Upgrade – Homepage Selector

Toggle between PeopleSoft Homepages using the Homepage Selectors.



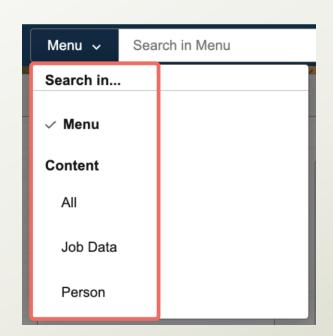
Annual UCPath Upgrade – Increased Search Functionality

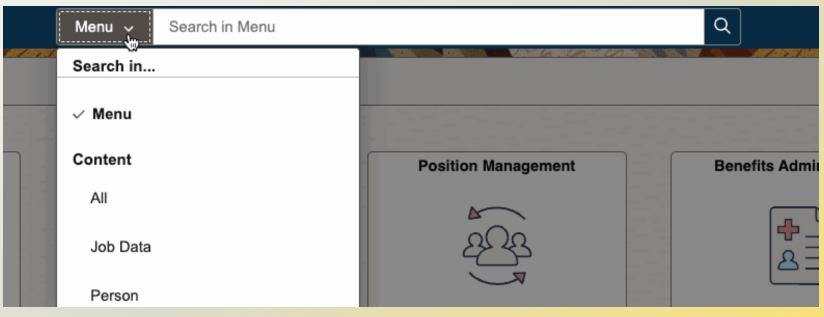
Menu Search: for UCPath pages

- Displays UCPath pages you recently visited or navigated to
- Searches and returns PeopleSoft pages

Content Search: for UCPath employees

- All (Global) Filter: Returns results from Modify a Person
 & Job Data
- Job Data Filter: Returns results employees from Job Data
- Person Filter: Returns results from Modify a Person

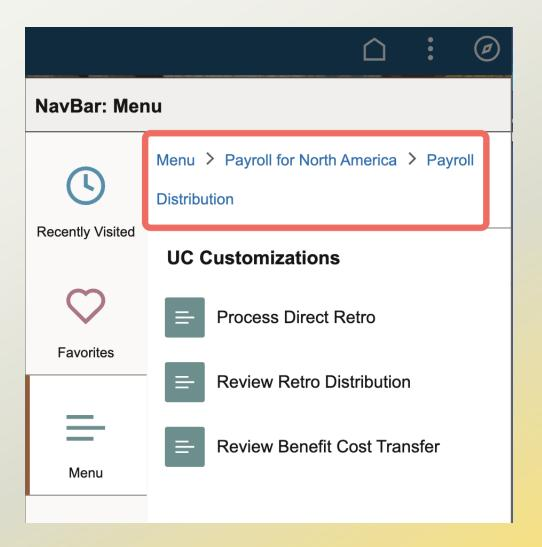






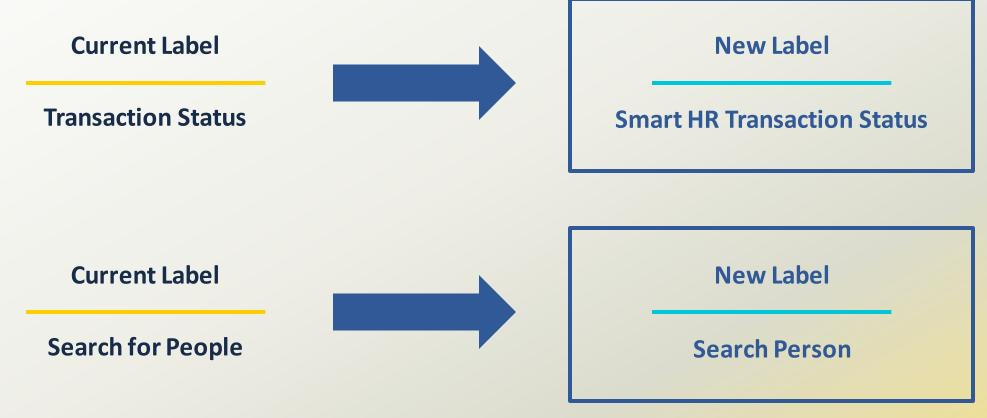
Annual UCPath Upgrade – Breadcrumbs (Classic Navigation)

For Classic Navigation users, you will now be able to see **breadcrumbs** in the **NavBar**.





Annual UCPath Upgrade – Label Changes



Page Navigation:

Main Menu > PeopleSoft Homepage > HR Tasks > Smart HR Templates > Smart HR Transaction Status

Main Menu > PeopleSoft Homepage > HR Tasks > Search Person



Manage Job Tile

What is the purpose?

- Phase 1 of the multi-year
 Replace PayPath project
 (local pilot release)
- Provides a modernized solution to accurately and reliably process job data information directly in UCPath

Who will this impact?

- All current PayPath transactors will be able to see the Manage Job tile as a *view-only page*
- Early adopters from Central
 Offices will be able to
 transact using the Manage Job
 tile functionality before all
 transactors can transact within
 the tile

What's coming?

- If you currently have access to PayPath pages today, continue to use PayPath and Smart HR Templates until pilot phase is complete.
- Local leadership will determine the right opportunity to release the Manage Job tile to all transactors



Manage Job Tile – Important Context

1

2

3

4

PayPath is a **custom module** built for
University of California.

If UC didn't have a custom module, we would be using the **Manage Job** tile to maintain Job Data.

Job tile functionality in UCPath system.

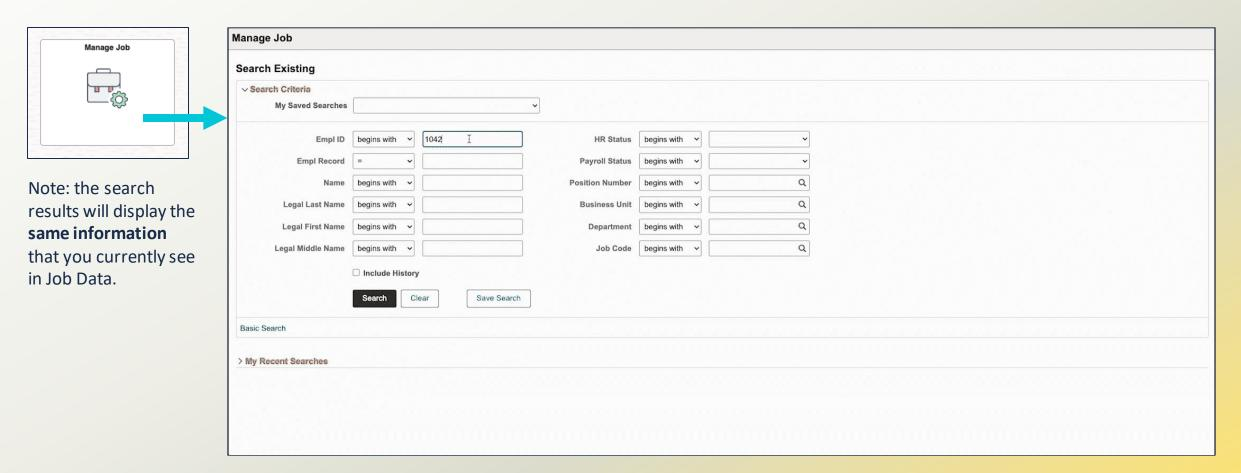
Early adopters will use this new functionality **before** transactors have access.

With the new Manage Job tile, transactors now have another screen to view Job Data.



Manage Job Tile - View Only Page

If you have access to PayPath pages today, you will see the Manage Job tile as a View-Only page.





Lived Name

What is the purpose?

 Support the <u>Gender</u>
 <u>Recognition and Lived</u>
 <u>Name Policy</u>

Who will this impact?

- All transactors
- All employees

What's coming?

- The **Name** field in the UCPath system will now show an employee's *self-chosen name*
- Changes in this presentation are specific to UCPath system only*



Why is it important to obtain and use a person's Lived Name?



Names hold meaning and value and are an **essential** part of our identity.

Names are a core part of how we are introduced and how others **understand** us For transgender people, having a self-chosen name is a critical part of asserting their humanity and existence.

Respecting and using a person's name fosters an inclusive community.



How do I update my name in UCPath?

If you choose to use a self-chosen name, make the changes before Friday, June 16, 2023 @ 3:00 pm to have your name display on UCPath pages beginning on June 20, 2023.

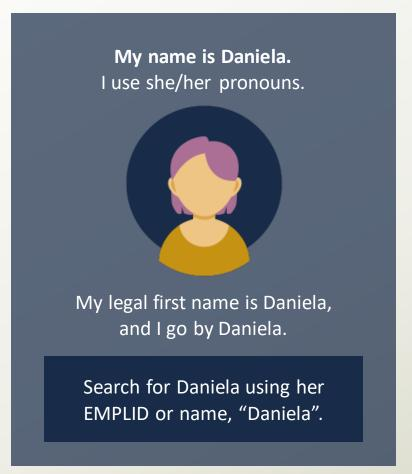
Name changes will be effective the day you make the changes.

Changing Name in UCPath

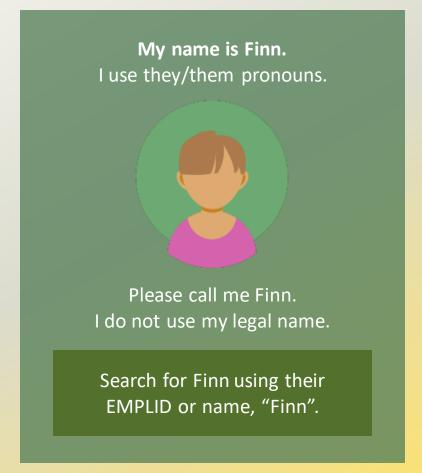


How do I search for employees in UCPath?

The best way to search for employees in UCPath is to use the employee's **EMPLID**.









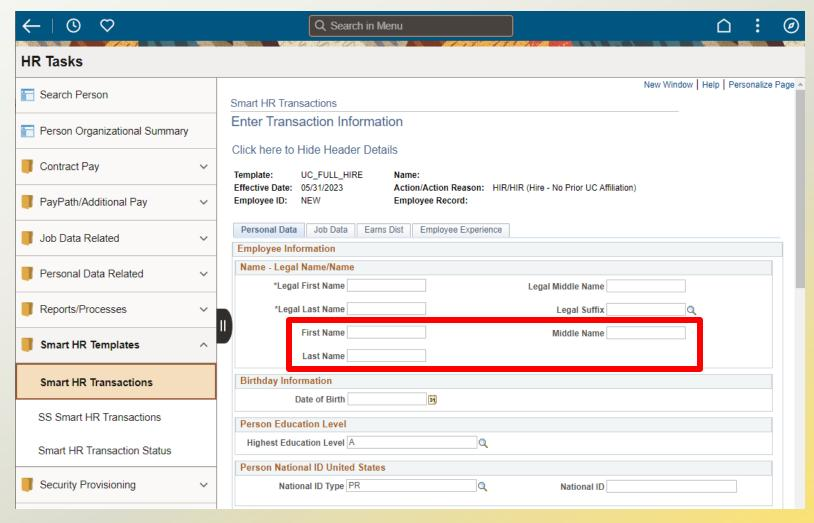
How do I find an employee's EMPLID?

If you don't have an employee's EMPLID, find it in UCPath using Search Person/Search Match:



Hire Template

If the employee provides you with a self-chosen name at the time of hire, you will be able to enter it on the Hire Template.





Lived Name - UCPath Pages that Display Legal Name Only

Module	Page Name	Page Navigation
Employee Self-Service	CA State – W4	Main Menu > Employee Actions > Income and Taxes > CA State - W4
Employee Self-Service	Federal Withholding	Main Menu > Employee Actions > Income and Taxes > Federal Witholding
Employee Self-Service	Add Dependent	Main Menu > Employee Actions > Personal Information > Personal Information Summary
Payroll	Review Paycheck	Main Menu > PeopleSoft Homepage > Payroll Tasks > Paycheck > Review Paycheck
Payroll	Review Paycheck Summary	Main Menu > PeopleSoft Homepage > Payroll Tasks > Paycheck > Review Paycheck Summary
Payroll	General Deduction Entry Update	Main Menu > PeopleSoft Homepage > Payroll Tasks > Deductions > General Deduction Entry Update
Workforce Administration	Admin Verification of Employment	Main Menu > PeopleSoft Homepage > HR Tasks > Personal Data Related > Admin Verification of Employment
Workforce Administration	Search Person	Main Menu > PeopleSoft Homepage > HR Tasks > Search Person



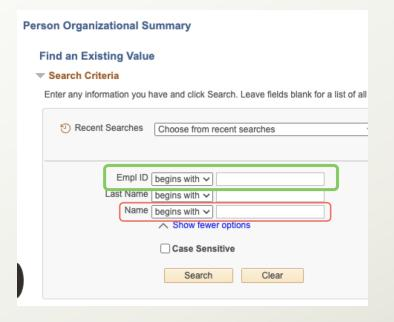
Lived Name - UCPath Pages that Display Both Name and Legal Name

Module	Page Name	Page Navigation
Workforce Administration	Job Data	Main Menu > PeopleSoft Homepage > HR Tasks > Job Data Related > Job Data
Workforce Administration	Modify a Person	Main Menu > PeopleSoft Homepage > HR Tasks > Personal Data Related > Modify a Person
Workforce Administration	Workforce Job Summary	Main Menu > PeopleSoft Homepage > HR Tasks > Job Data Related > Workforce Job Summary

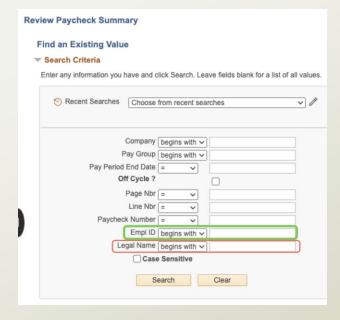


Lived Name – Search Fields

Name



Legal Name



Both





Lived Name - BE MINDFUL!



Remember to BE MINDFUL.

You may see an employee's legal name or receive a legal name from an external vendor.

Always refer to employees by the name provided in the Name field in UCPath.



Preparing for the Changes

Before Go-Live

- Approve <u>all AWE transactions</u>
 by Monday, June 12 EOD
- Review the <u>project spaces and</u> <u>project demos</u>
- Subscribe to our <u>local UCPath</u> communications

UCPath System Downtime

- The UCPath system will be
 UNAVAILABLE from Friday,
 June 16, 3:00 pm to Monday,
 June 19, 9:00 pm
- During the downtime, employees, managers, and transactors will not have access to the system.

Post Go-Live Support

- All changes are targeted to golive on Tuesday, June 20
- Bring any questions you have to our <u>June Release Office</u> <u>Hours</u> on June 20, June 21, June 22, and July 10
- Important project updates will be shared via UCPath Alerts



Local Resources | UCPath Project Space

The <u>UCPath June Release Project Space</u> contains links to Lived Name, Manage Job, and Annual UCPath Upgrade pages and resources within the expandable drawers.

Lived Name

- <u>Lived Name Project Space</u>
 - Expand all drawers within page for project definitions, demos, and more
- Gender Recognition and Lived Name Policy
- Searching for Employees in UCPath graphic
- Micro Learning Videos:
 - How to Use Search Person/Search Match to Find EMPLID in UCPath
 - Changing Name in UCPath
- UCPath Page Labels for Lived Name guide

Manage Job

- Manage Job Tile (Replace PayPath) Project Space
 - Expand all drawers within page for project demos, screenshots, and more

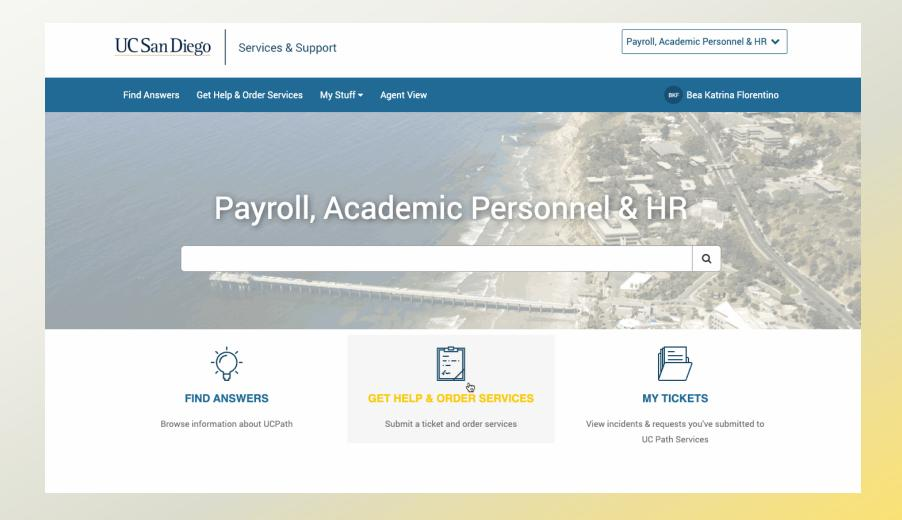
Annual UCPath Upgrade

- Annual UCPath Upgrade Project Space
 - Expand all drawers within page for project demos, screenshots, and more



Local Resources | UC San Diego Services & Support

If you run into **any issues** with any of the June Release projects, submit a case to the local UCPath support team through our Services & Support portal.





UC Path * UC San Diego



